## Mini-Com<sup>®</sup> TX6A<sup>™</sup> 10Gig<sup>™</sup> Shielded Jack Modules

### specifications

Category 6A/Class E<sub>A</sub>, 8-position, shielded jack module shall terminate 4-pair, 22 – 26 AWG, 100 ohm shielded twisted pair cable and shall not require use of a punchdown tool. Shielded jack modules shall use a forward motion termination method to optimize performance by maintaining cable pair geometry while eliminating conductor untwist. The termination cap shall be color-coded blue to designate Category 6A performance and shall include a universal label coded for T568A and T568B wiring schemes. The Mini-Com<sup>®</sup> TX6A<sup>™</sup> 10Gig<sup>™</sup> Shielded Jack Module must be installed as part of the TX6A<sup>™</sup> 10Gig<sup>™</sup> Shielded Copper Cabling System to achieve IEEE 10GBASE-T certified performance.



## technical information

Category 6A/Class E <sub>A</sub> performance:	Exceeds ANSI/TIA-568.2-D Category 6A and ISO 11801 Class $E_A$ channel requirements for supporting 10GBASE-T transmission over twisted pair cabling systems in a 4-connector configuration up to 100 meters at swept frequencies 1 to 500 MHz		
	Meets ANSI/TIA-568.2-D and ISO 11801 Category 6A component requirements at swept frequencies up to 500 $\rm MHz$		
FCC compliance:	Complies with ANSI/TIA-1096-A (formerly FCC Part 68); contacts plated with 50 microinches of gold		
IEC compliance:	Meets IEC 60603-7 and IEC 60512-99-001		
Operating temperature:	-10° C to 65° C (14° F to 149° F)		
PoE compliance:	Rated for 2500 cycles with IEEE 802.3af / 802.3at and 802.3bt type 3 and type 4 for up to 100W		
UL Listed:	UL 1863 (Use as communications circuit accessory) UL 2043 (Suitable for use in air-handling spaces)		
RoHS compliance:	Compliant		
Conductor termination range:	Standard wire cap compatible with 22 – 26 AWG solid or stranded cable with conductor insulation diameters of 0.060 in. max and overall cable O.D. 0.200 in. to 0.330 in.; Marine jack module wire cap compatible with 22 AWG solid or stranded cable with 0.071 in (1.80mm) maximum insulated conductor outside diameter cable		

### key features and benefits

100% performance tested	Confidence that each jack module will deliver the critical electrical performance requirements	
Utilizes enhanced Giga-TX™ Technology	Optimizes performance by eliminating conductor untwist and reduces installation time and expense	
Integral shield	Provides a 360° conductive path to ground shielded jack module with no additional assembly required	
Snap in grounding	Shield provides seamless bonding of the jack module with Mini-Com® All Metal Modular Patch Panels	
Modular	Shielded jack modules snap in and out of all Mini-Com® Faceplates, Metal Modular Patch Panels and Surface Mount Boxes for easy moves, adds, and changes	
Individually serialized	Marked with quality control number for future traceability	
Identification	Can be clearly identified with optional labels and icons for port identification	
High density	Able to support 48 ports in 1RU density	
Shuttered version (optional):	Integrated spring shuttered door keeps out dust and debris of un-mated RJ45 jack modules automatically	
Marine compatible version available	Terminates to TX7000 <sup>™</sup> Shielded MUD-Resistant Marine Copper Cable (S/FTP), which includes a durable flame-, oil-, UV- and MUD-resistant cable jacket; ideal for use in harsh environments encountered in marine applications including ship and offshore/onshore units	
Termination tools (optional)	EGJT-1 termination tool ensures conductors are fully terminated by utilizing a smooth for- ward motion without impact on critical internal components for maximum reliability; TGJT termination tool ideal for high volume installations	
Block out device (optional)	Provides a simple and secure method to control access to data ports while not in use	
Grounding availability	Able to ground anywhere. For grounding shielded jack modules not installed in a Mini-Com® All Metal Modular Patch Panel, use the shielded jack module grounding kit, part number CJSGK-XY	

### applications

Mini-Com<sup>®</sup> TX6A<sup>™</sup> 10Gig<sup>™</sup> Shielded Jack Modules are a component of the TX6A<sup>™</sup> 10Gig<sup>™</sup> Shielded Copper Cabling System. This end-to-end system provides a cost effective medium for ensuring that network bandwidth needs are easily met today and tomorrow. This shielded system provides high performance, excellent EMI suppression and aids in secure data transmission. The Panduit solution helps ensure organizations efficiently and reliably meet their data transmission needs. With certified performance to the

ISO 11801 Class  $E_{A}$ , IEEE 802.3an-2006 and ANSI/TIA-568.2-D Category 6A standards, this system will support high bandwidth applications with data centers and connections to high end workstations such as stacking switches and switch-to-switch links, storage area networks, aggregation of Gigabit Ethernet channels, real-time intensive financial transactions, streaming video, animation, scientific modeling and medical imaging.



#### SPECIFICATION SHEET

TX6A <sup>™</sup> 10Gig <sup>™</sup> Shielded Copper Cabling System					
Mini-Com® TX6A <sup>™</sup> 10Gig <sup>™</sup> Shielded Jack Modules					
Jack module:	CJS6X88TG*Y				
Spring-shuttered jack					
module:	CJSH6X88TG**Y				
Marine jack module:	CJSM6X88TGY				
Tools and Accessories					
Jack module					
termination tool:	EGJT-1 or TGJT				
Wire snipping tool:	CWST				
Wire stripping tool:	CJAST				
Clear dust cap:	MDC-C				
Block out device:	PSL-DCJB-^^^				
Phone icons:	CIPIW-C <sup>++</sup>				
Data icons:	CIDIW-C <sup>++</sup>				

\*To designate color, add BU (Blue), RD (Red), WH (White), YL (Yellow), GR (Green) or VL (Violet). For part number CJS6X88TGY (no designation), the color is black.

the color is black.
\*\*To designate color, add BU (Blue), RD (Red)
YL (Yellow), GR (Green) or VL (Violet).
For part number CJSH688TGY (no designation),

the color is black. ^^To designate color other than Red, add suffix

BL (Black), BU (Blue), YL (Yellow), GR (Green), OR (Orange), IW (Off White), or IG (International Gray) at the end of the part number. 10/package. +\*To designate color other than IW (Off White), replace IW with El (Electric Ivory), IG (International Gray), BL (Black), BU (Blue), RD (Red), YL (Yellow), GR (Green), OR (Orange), or VL (Violet) in the part number. 100/package. Contact customer service for bulk packaged and/or keyed jack modules. Panduit recommends installing shielded iack modules. In Mini-Com<sup>®</sup> All Metal

Modular Patch Panels

www.panduit.com

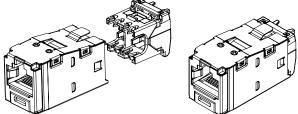
# Mini-Com<sup>®</sup> TX6A<sup>™</sup> 10Gig<sup>™</sup> Shielded Jack Modules

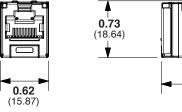
## **Test Results**

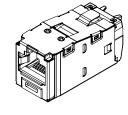
Mechanical Test	Test Method	Measurement	Test Results
Normal Force	-	Load (grams)	> 100
Vibration	IEC 512-6d	Circuit Resistance (mOhms)	< 40
Shock	IEC 512-6c	Contact Disturbance (microseconds)	< 5
Durability	IEC 512-9a	Circuit Resistance (mOhms)	< 40
Mating/Un-mating	IEC 512-3b	Mating Force (N)	< 20
		Un-mating Force (N)	< 20
Termination Cycles	IEC 352	Number of Cycles	> 20
Mating Cycles	IEC 60603-7	Number of Plug Insertions	> 2500
Electrical Test	Test Method	Measurement	Test Results
Low Level Circuit Resistance	IEC 512-2a	Resistance (mOhms)	< 20
Dielectric Withstand Voltage	IEC 512-4a	1000 VAC, 1 minute	Passed
Insulation Resistance	IEC 512-3a	Resistance (MOhms)	> 500
Electrical Test	Test Method	Measurement	Test Results
Temperature Life	IEC 512-9b	Circuit Resistance (mOhms)	< 40
Humidity	IEC 512-11c	Circuit Resistance (mOhms)	< 40
Thermal Shock	IEC 512-11d	Circuit Resistance (mOhms)	< 40
Climatic Sequence	IEC 512-11a	Circuit Resistance (mOhms)	< 40
Flowing Mixed Gas Corrosion	IEC 512-11g	Circuit Resistance (mOhms)	< 40

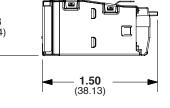
### Shielded Jack Module

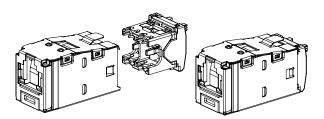
## Spring-Shuttered Shielded Jack Module

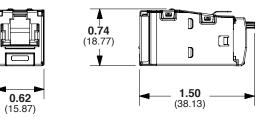












Dimensions are in inches (Dimensions in parenthesis are metric)

### WORLDWIDE SUBSIDIARIES AND SALES OFFICES

PANDUIT US/CANADA Phone: 800.777.3300

PANDUIT EUROPE LTD. London. UK Phone: 44.20.8601.7200 PANDUIT SINGAPORE PTE. LTD. Republic of Singapore Phone: 65.6305.7575

PANDUIT JAPAN Tokyo, Japan Phone: 81.3.6863.6000

PANDUIT LATIN AMERICA Guadalaiara. Mexico Phone: 52.33.3777.6000

PANDUIT AUSTRALIA PTY. LTD. Victoria. Australia Phone: 61.3.9794.9020

For a copy of Panduit product warranties, log on to www.panduit.com/warranty



For more information

Visit us at www.panduit.com

Contact Customer Service by email: cs@panduit.com or by phone: 800.777.3300

© 2020 Panduit Corp. ALL RIGHTS RESERVED. COSP230--WW-ENG 4/2020