



Dialight® LED Area Light - 24-48 VDC Models

Technical Specification Sheet - UL



DuroSite® LED Area Light

24-48 VDC Models

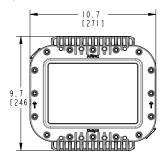


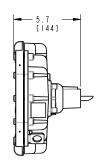
Certifications & Ratings*

- 5 year warranty
- UĹ 1598/A
- CSA 22.2 No. 250.0

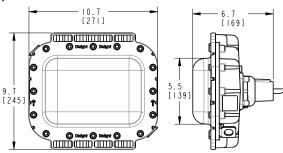
- IP66 / 67
- NEMA 4X

Tempered Glass Lens





Polycarbonate Lens



Dimensions in inches [mm]

2

Mechanical Information:

Fixture weight:

Wall mount models: 15 lbs (6.8 kg) - Polycarbonate lens

18 lbs (8.2 kg) - Tempered glass lens

45° wall mount models: 14 lbs (6.4 kg) - Polycarbonate lens

17 lbs (7.8 kg) - Tempered glass lens 45° stanchion mount: 15 lbs (6.7 kg) - Polycarbonate lens

18 lbs (8.1 kg) - Tempered glass lens

34mm conveyor mount: 15 lbs (6.7 kg) - Polycarbonate lens

18 lbs (8.1 kg) - Tempered glass lens

Shipping weight: Add 2 lbs (0.91kg) to weights above

Cabling: 10' (3.5 m) 3 conductor SOOW

14" (0.4 m) 3 conductor SOOW

IK10 - Polycarbonate lens Impact rating:

IK07 - Tempered glass lens

Vibration resistance: Tested per IEC 60068-2-6

Electrical Specifications:

24 - 48 VDC Operating voltage:

Operating temperature: -40°F to +149°F (-40°C to +65°C)

EMC: FCC Title 47, Subpart B, Section 15,

Class A device

CISPR-15

RF Immunity 20V/m 80MHz-1GHz.

Transient protection: 6 kV, 2 Ohm line-line and line-ground

Harmonics: IEC 61000-3-2, Class C

Construction:

Housing: Copper free aluminum

Finish: Superior dual coat finish

- Polyester topcoat

- Epoxy primer

Hard-coated polycarbonate Lens:

Tempered glass

Photometric Information:

CRI:

CCT: 5000K (cool white)

4000K (neutral white)

All values typical unless otherwise stated (tolerance +/- 10%)

WARNING - INSTALLATION & SECONDARY RETENTION. Use of any Dialight products without proper installation (including secondary retention / netting) and periodic inspections could cause severe injury or death. Dialight recommends that all installations should use secondary retention / netting (appropriate to the installation environment) where applicable. It is the exclusive responsibility of the contractor, installer and/or end-user to: (a) determine the suitability of the product for its intended application; and, (b) ensure that the product is safely installed (with secondary retention / netting where appropriate) and in compliance with all applicable laws and regulations. To the extent permissible under applicable laws, Dialight disclaims all liability for personal injury and/or other damage resulting from any dislodgment or other dislocation of its products.



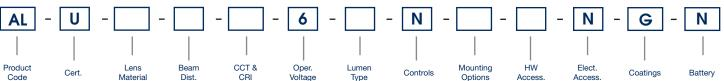
DuroSite® LED Area Light

24-48 VDC Models



	Project Informati	on	Specifications
Part Number:			
Project:			
Fixture Type:		Date:	

Ordering Information



Code Cert. Lens Material	Dist. CRI Voltage	Type Controls Mounting HW Type Controls Options Access.	Elect. Coatings Batter Access.	
Product Code	CCT & CRI	Mounting Options	Hardware Accessories	
AL Area Light	B Cool White 5000K - 70 CRI	Retro-fit Adapter	N No Option	
	L Neutral White 4000K - 70 CRI	*Universal Mounting Adapter	W 10 ft (3 meter) Power Cable	
Certification	Operating Voltage	A Appleton Mercmaster III B Swivel Bracket, Locking 0°- 90°	Electrical Accessories	
U UL 1598/A CSA 22.2 No. 250.0	6 24 - 48 VDC	316 Stainless Steel	N No Option	
		C Crouse-Hinds - Champ G GF Filtr-Gard		
Lens Material	Lumen Type	G GE Filtr-Gard H Thomas & Betts Hazlux		
	2 0.1-2K	K Killark Certilite & Certilite V		
5 Polycarbonate - Diffused 7 Glass - Clear	5 4.1-5K	M Appleton Mercmaster II	Coatings	
7 Glass - Clear	7 6.1-7K	N 3/4" NPT	G Gray (RAL 7040)	
		S 45° Stanchion Mount		
Beam Distribution	Controls	U UMA - Mounting Hub		
A 180°	N No Options	V 0° Wall Mount	Battery	
B 360°		W 45° Wall Mount		
	-	Y 34mm Conveyor Mount	N No Option	

Notes

1) When using "UMA" or "Retro-fit" mounting options, Hardware Accessories = N.

DISCLAIMER. All product information provided is, to the best of Dialight's knowledge, accurate as of the date of publication. When ordering, refer to www.dialight.com for current versions of: (a) relevant product documentation (including the relevant product data sheets); (b) Dialight terms and conditions of sale; and, (c) the relevant product warranty. To the extent that any contract is deemed formed between Dialight and the purchaser of Dialight products and/or an end-user, versions of documents available at www.dialight.com, as at the date of sale shall be the versions incorporated therein. In the event of any discrepancy between this document or information provided at www.dialight.com, the latter shall prevail.



SafeSite® LED Area Light

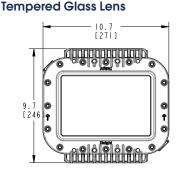
24-48 VDC Models

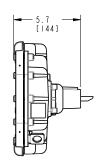


Certifications & Ratings*

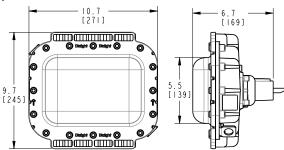
- 5 year warranty
- UL 844, UL 1598/A
- Class I, Div 1, Groups A, B, C, D
- Class I, Div 2, Groups A, B, C, D
- Class II, Div 1, Groups E, F, G
- Class II, Div 2, Groups F, G
- *ETL listed

- Class III, Div 1 & 2
- CSA 22.2 No. 137-M81
- CSA 22.2 No. 250.0
- IP66 / 67
- NEMA 4X
- Factory sealed





Polycarbonate Lens



Dimensions in inches [mm]

Mechanical Information:

Fixture weight: 4.5 lbs (5.5 kg) - Class I, Div. 1
CID2, Class II, Class III 10 lbs (4.5 kg) - Polycarbonate lens 12 lbs (5.5 kg) - Glass lens
Wall mount models: 15 lbs (6.8 kg) - Polycarbonate lens

Wall mount models: 15 lbs (6.8 kg) - Polycarbonate lens 18 lbs (8.2 kg) - Tempered glass lens

45° wall mount models: 14 lbs (6.4 kg) - Polycarbonate lens 17 lbs (7.8 kg) - Tempered glass lens 45° stanchion mount: 15 lbs (6.7 kg) - Polycarbonate lens

18 lbs (8.1 kg) - Tempered glass lens 34mm conveyor mount: 15 lbs (6.7 kg) - Polycarbonate lens

18 lbs (8.1 kg) - Tempered glass lens

Shipping weight: Add 2 lbs (0.91kg) to weights above

Cabling: 10' (3.5 m) 3 conductor SOOW

14" (0.4 m) 3 conductor SOOW

Impact rating: IK10 - Polycarbonate lens

IK07 - Tempered glass lens

Vibration resistance: Tested per IEC 60068-2-6

Electrical Specifications:

Operating voltage: 24 - 48 VDC

Operating temperature: -40°F to +149°F (-40°C to +65°C)

EMC: FCC Title 47, Subpart B, Section 15,

Class A device

RF Immunity 20V/m 80MHz-1GHz.

Transient protection: 6 kV, 2 Ohm line-line and line-ground

Harmonics: IEC 61000-3-2, Class C

Construction:

Housing: Copper free aluminum

Finish: Superior dual coat finish
- Polyester topcoat

Polyester topcoatEpoxy primer

Lens: Tempered glass

Photometric Information:

CRI: 75

CCT: 5000K (cool white) 4000K (neutral white)

All values typical unless otherwise stated (tolerance +/- 10%)

Temperature Ratings								
Ambient Temperature Range T4A Ambient Temperature Range T5								
-40°F to +149°F (-40°C to +65°C)	-40°F to +113°F (-40°C to +45°C)							

WARNING - INSTALLATION & SECONDARY RETENTION. Use of any Dialight products without proper installation (including secondary retention / netting) and periodic inspections could cause severe injury or death. Dialight recommends that all installations should use secondary retention / netting (appropriate to the installation environment) where applicable. It is the exclusive responsibility of the contractor, installer and/or end-user to: (a) determine the suitability of the product for its intended application; and, (b) ensure that the product is safely installed (with secondary retention / netting where appropriate) and in compliance with all applicable laws and regulations. To the extent permissible under applicable laws, Dialight disclaims all liability for personal injury and/or other damage resulting from any dislodgment or other dislocation of its products.



SafeSite® LED Area Light

24-48 VDC Models



Project Information			Specifications
Part Number:			
Project:			
Fixture Type:		Date:	

Ordering Information

AL	-		-	-	- 6	-	- N		-	- N	- G	- N
Product Code	Cert.	Lens Material	Beam Dist.	CCT & CRI	Oper. Voltage	Lumen Type	Controls	Mounting Options	HW Access.	Elect. Access.	Coatings	Battery

Product Code	Cert.	Lens Material	Beam Dist.	CCT & CRI	Oper. Voltage	Lumen Type	Controls	Mounting Options	HW Access.	Elect. Access.	Coatings	Battery	
Product C	Code		ССТ	& CRI		N	Nounting Opti	ions		Hardware A	ccessories		
AL Area	Light		В (Cool White 500	00K - 70 CRI			Retro-fit Adapter		N No Optio	on		
			L	Neutral White 4	000K - 70 CRI					W 10 ft (3 i	meter) Power C	able	
Certificati	ion							*Universal Mounti (UMA)	ng Adapter				
C UL 84	44 Class I Div.	1	_					(UMA)					
	44 Class I Div. 22.2 No. 137 -	_	Oper	ating Voltage		А	Appleton N	Mercmaster III					
			6 2	24 - 48 VDC		B	B Swivel Bracket, Locking 0°-90° 316 Stainless Steel		Electrical Accessories				
	1 Div. 2 22.2 No. 137 -	- M81				C		nds - Champ		N No Opti	on		
P UL 84 (Hydro	14 Class I Div.	1 Group B	_			G		· · · · · ·					
(i iyurc	ogen)			-		Н	H Thomas & Betts Hazlux						
Lens Mate	orial			n Type		— к	Killark Cer	tilite & Certilite V					
				.1-2K		N	1 Appleton	Mercmaster II		Coatings			
5 Polyca	arbonate - Diff	used	_ 5 4.	.1-5K			– N 3/4" NPT			G Gray (RAL 7040)			
7 Glass	- Clear		_ 7 6.	1-7K		S	45° Stancl	nion Mount					
						L		unting Hub					
Beam Dis	stribution					V	0° Wall Mo	ount					
A 180°			Cont	rols		V	V 45° Wall N	lount		Battery			

Notes

360°

1) When using "UMA" or "Retro-fit" mounting options, Hardware Accessories = N.

2) When choosing certification C, Lens Material = 7, Mounting Option = B or N, Hardware Accessories = W

No Options

DISCLAIMER. All product information provided is, to the best of Dialight's knowledge, accurate as of the date of publication. When ordering, refer to www.dialight.com for current versions of: (a) relevant product documentation (including the relevant product data sheets); (b) Dialight terms and conditions of sale; and, (c) the relevant product warranty. To the extent that any contract is deemed formed between Dialight and the purchaser of Dialight products and/or an end-user, versions of documents available at www.dialight.com, was at the date of sale shall be the versions incorporated therein. In the event of any discrepancy between this document or information provided at www.dialight.com, the latter shall prevail.

34mm Conveyor Mount

N No Option



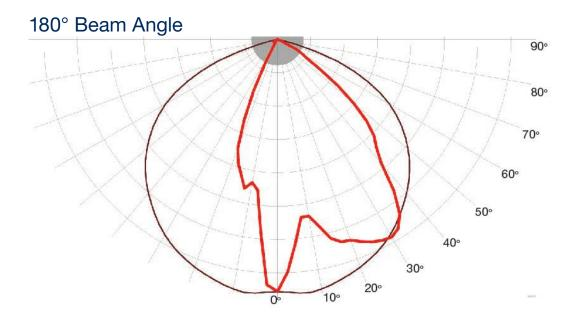
Lumen Tables

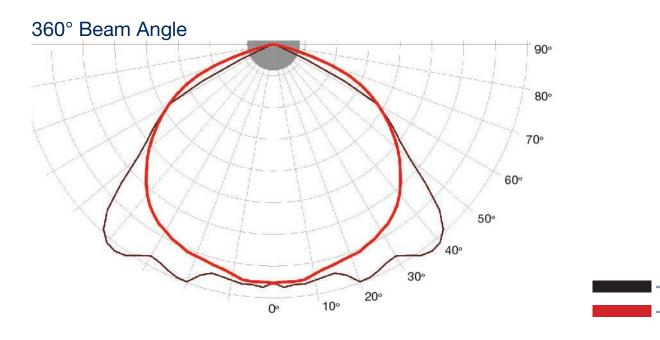
	24-48 VDC										
Output Family	Beam Distribution	Lens	Wattage	Lumens 5000 CCT	5000 CCT lm/W	Lumens 4000 CCT	4000 CCT lm/W				
		1/4" AR Glass		7000	99	6800	97				
	360°	Class I, Div 1 Glass		6700	95	6500	93				
7,000		Polycarbonate	71	6700	95	6500	93				
7,000		1/4" AR Glass	/ 1	7000	99	6800	97				
	180°	Class I, Div 1 Glass		6700	95	6500	93				
		Polycarbonate		6700	95	6500	93				
	360°	1/4" AR Glass	40	5000	102	4900	100				
		Class I, Div 1 Glass		4800	98	4700	96				
F 000		Polycarbonate		4800	98	4700	96				
5,000		1/4" AR Glass	49	5000	102	4900	100				
	180°	Class I, Div 1 Glass		4800	98	4700	96				
		Polycarbonate		4800	98	4700	96				
		1/4" AR Glass		3000	111	2900	109				
	360°	Class I, Div 1 Glass		2800	107	2800	105				
2,000		Polycarbonate	27	2800	107	2800	105				
3,000		1/4" AR Glass	21	3000	111	2900	109				
	180°	Class I, Div 1 Glass		2800	111	2800	105				
		Polycarbonate		2800	107	2800	105				

All values typical unless otherwise stated (tolerance +/- 10%) For lighting layouts, please find IES files at www.dialight.com



Beam Distribution





DISCLAIMER. All product information provided is, to the best of Dialight's knowledge, accurate as of the date of publication. When ordering, refer to www.dialight.com for current versions of: (a) relevant product documentation (including the relevant product data sheets); (b) Dialight terms and conditions of sale; and, (c) the relevant product warranty. To the extent that any contract is deemed formed between Dialight and the purchaser of Dialight products and/or an end-user, versions of documents available at www.dialight.com, was at the date of sale shall be the versions incorporated therein. In the event of any discrepancy between this document or information provided at www.dialight.com, the latter shall prevail.



Mounting Options

Stanchion & Pole Mounting





Area Light with Mounting Hub

45° Stanchion Mount

Area Light with 45° Stanchion Mount

Part Number: ALxxxx2xDSNxGN

Suitable for: CID2, CII, CIII, NEMA 4X, IP66

Part Number: ALxxxx2xDUNxGN + HZXS45

Suitable for: CID2, CII, CIII, NEMA 4X, IP66







Area Light with 35mm Slip-fit Pole Mount

Part Number: ALxxxx2xDYNxGN

Suitable for: CID2, CII, CIII, NEMA 4X, IP66

Part Number: ALxxxx2xDUNxGN + HZXCV34

Suitable for: CID2, CII, CIII, NEMA 4X, IP66

Part Number: ALxxxx2xDNNxGN + HZXW3 + HZXSTANxxxx or HZXW4

Suitable for: CID1, CID2, CII, CIII, NEMA 4X, IP66



Mounting Products



ALxxxx2xDUNxGN

Wall Mount HZXW01



Choose from one of the four available mounting options:

Fixtures are available with a universal mounting adapter factory installed, see product N-chart for details.

45° Wall Mount HZXW45



45° Stanchion Mount HZXS45



34mm Slip-fit Pole Mount HZXCV34



Suitable for: CID2 • CIID1 • CIID2

Certified to: UL 50E • CSA C22.2 No. 94.2-07

HZXSTAN100S

• 1.00" (1.315" Pole OD) Slip-fit stanchion mount **HZXSTAN125S**

112XO1XIVI200

1.25" (1.660" Pole OD) Slip-fit stanchion mount

HZXSTAN150S

• 1.50" (1.900" Pole OD) Slip-fit stanchion mount

HZXSTAN200S

• 2.00" (2.375" Pole OD) Slip-fit stanchion mount

HZXSTAN100T

• 1.00" (1.315" Pole OD) NPT threaded stanchion mount

HZXSTAN125T

• 1.25" (1.660" Pole OD) NPT threaded stanchion mount

HZXSTAN150T

• 1.50" (1.900" Pole OD) NPT threaded stanchion mount

HZXSTAN200T

• 2.00" (2.375" Pole OD) NPT threaded stanchion mount



Suitable for: CID1 • CID2 • CIID1 • CIID2

HZXW3

316 stainless steel bracket

HZXW7

Aluminum bracket



Suitable for: CID1 • CID2 • CIID1 • CIID2

HZXW4

• 316 stainless steel bracket with pipe clamp

HZXW8

· Aluminum bracket with pipe clamp



Suitable for: CID2 • CIID1 • CIID2

HZXSAFECBLS

· Safety cable kit



Suitable for: CID1

Certified to: UL 50E • UL 1203

ISA 12.12.01 • CSA C22.2 No. 94.2-07

HBXC1

0.75" NPT Ceiling mount



Suitable for: CID2

Certified to: UL 50E • CSA C22.2 No. 94.2-07

HZXJB075

HZXJB125

HZXJB150

• 0.75" Ceiling / Wall / Pole mount junction box **HZXJB100**

• 1.00" Ceiling / Wall / Pole mount junction box

• 1.25" Ceiling / Wall / Pole mount junction box

• 1.50" Ceiling / Wall / Pole mount junction box



Suitable for: CID1

Certified to: UL 50E • CSA C22.2 No. 94.2-07

HZXJB075PC1

• 0.75" Junction box with photocell (120 volt only)

HZXJB100PC1

• 1.00" Junction box with photocell (120 volt only)

HZXJB125PC1

• 1.25" Junction box with photocell (120 volt only)

HZXJB150PC1

• 1.50" Junction box with photocell (120 volt only)



Retro-fit Options

Retro-fit adapters can be factory installed. See product ordering information for details.

Eaton's Crouse-Hinds – Champ®

GE Lighting Solutions - Filtr-Gard™

Holophane Petrolux® II, III

Thomas & Betts Hazlux®

Appleton® Mercmaster III

Appleton® Mercmaster II

Killark® Certilite® & Certilite® V

*Petrolux adapter available as a standalonne accessory only







Eaton's Crouse-Hinds - Champ® - HZXTHCH									
Pendant	Ceiling	Wall	Stanchion	Quad Mount					
APM2	CM2	TWM2	JM5	QM25					
APM3	CM3	TWM3	PM5						
LIDIA									



GE Lighting Solutions – Filtr-Gard™ - HZXTHGE									
Pendant Ceiling Wall Stanchion Quad Mount									
3P	3F	3C	3W	5S					
4P	4F		4W	6S					
				5J, 6J					



Holophane® Petrolux II, III - HZXTHP3								
Pendant	Universal	Stanchion	Ceiling	Wall				
PD	UN	SA	CD	WL				
GH		ST	CE	W				
Р		А	B, C, D					



Retro-fit Options



		,							
	Thomas & Betts Hazlux® - HZXTHTB								
Pendant	Pendant Pendant Cone Flexible Pendant Ceiling Wall								
VP2	VA2	VF2	VC2	VB2					
VP3	VA3	VF3	VC3	VB3					
Wall	25° Angle Stanchion	25° AngleStanchion	Straight Stanchion	Straight Stanchion					
VB2-VIB	VS4	VS4-VIB	VL4	VL4-VIB					
VB3-VIB	VS5	VS5-VIB	VL5	VL5-VIB					



Appleton® Mercmaster III - HZXTHAP								
Pendant	Ceiling	Wall	Stanchion					
KPA- 75, 100	KPC-75	KPWB-75	KPS-125					
KPAF-75, 100	KPC-100	KPWB-100	KPS-150					
KPCH-75, 100		-	KPST-125					
			KPST-150					



Appleton® Mercmaster II - HZXTHM2				
Pendant	Ceiling	Wall	Stanchion	
LPA-75	LPC-75	LPWB-75	LPS-125	
LPA-100	LPC-100	LPWB-100	LPS-150	



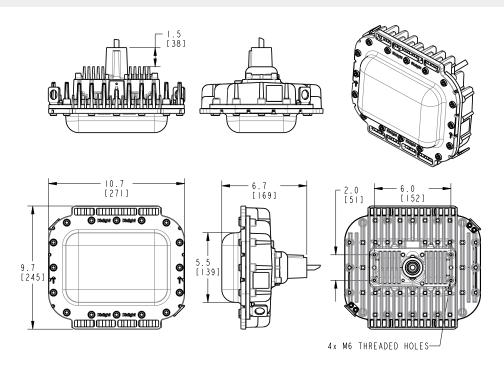
Killark® Certilite® & Certilite® V - HZXTHKL					
Pendant	Ceiling	Wall	Stanchion		
VMA2B & VMA-2	VMX2B & VMX-2	VMB2B & VMB-2	VMD4B		
VMA3B & VMA-3	VMX3B & VMX-3	VMB3B & VMB-3	VMD5B		
VMC2B & VMC-2	VMX6B, 7B, 8B, 9B		VMS5B		
VMC3B & VMC-3					
VMF2B, 3B					

DISCLAIMER. All product information provided is, to the best of Dialight's knowledge, accurate as of the date of publication. When ordering, refer to www.dialight.com for current versions of: (a) relevant product documentation (including the relevant product data sheets); (b) Dialight terms and conditions of sale; and, (c) the relevant product warranty. To the extent that any contract is deemed formed between Dialight and the purchaser of Dialight products and/or an end-user, versions of documents available at www.dialight.com as at the date of sale shall be the versions incorporated therein. In the event of any discrepancy between this document or information provided at www.dialight.com, the latter shall prevail.

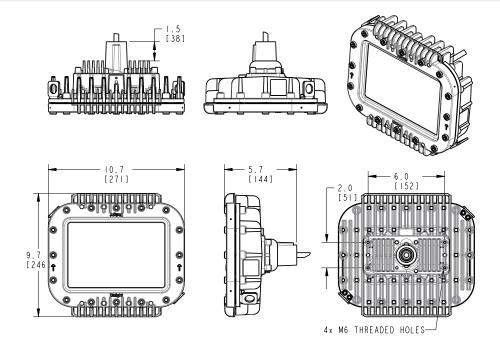


Dimensional Drawings - Area Light

Polycarbonate Lens



Tempered Glass Lens

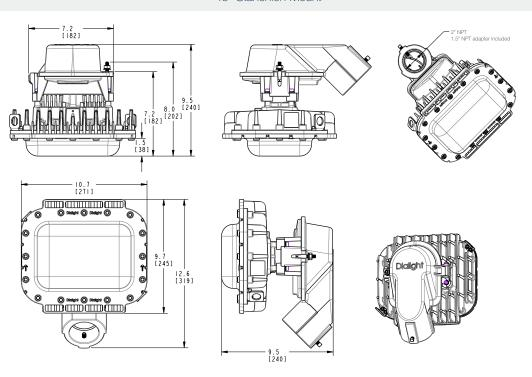


Dimensions in inches [mm]

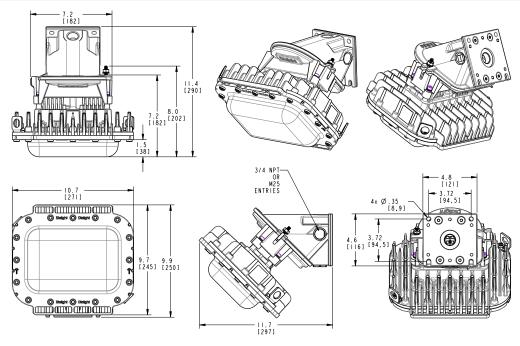


Dimensional Drawings - Universal Mounting Adapters

45° Stanchion Mount



45° Wall Mount



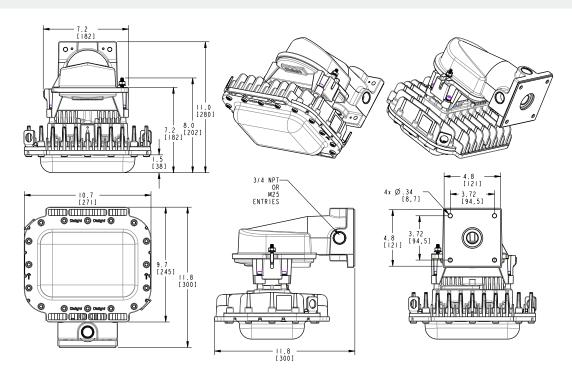
Dimensions in inches [mm]

DISCLAIMER. All product information provided is, to the best of Dialight's knowledge, accurate as of the date of publication. When ordering, refer to www.dialight.com for current versions of: (a) relevant product documentation (including the relevant product data sheets); (b) Dialight terms and conditions of sale; and, (c) the relevant product warranty. To the extent that any contract is deemed formed between bialight and the purchaser of Dialight products and/or an end-user, versions of documents available at www.dialight.com, as at the date of sale shall be the versions incorporated therein. In the event of any discrepancy between this document or information provided at www.dialight.com, the latter shall prevail.

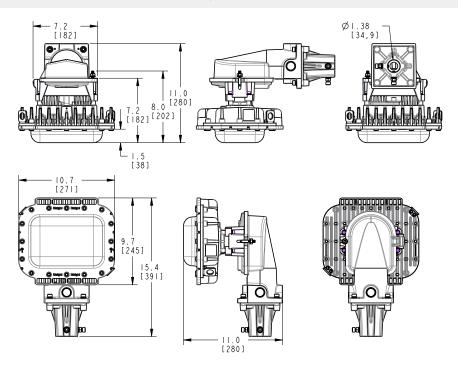


Dimensional Drawings - Universal Mounting Adapters

Wall Mount



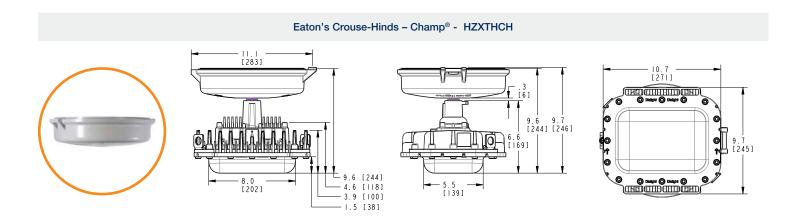
34mm Slip-Fit Pole Mount

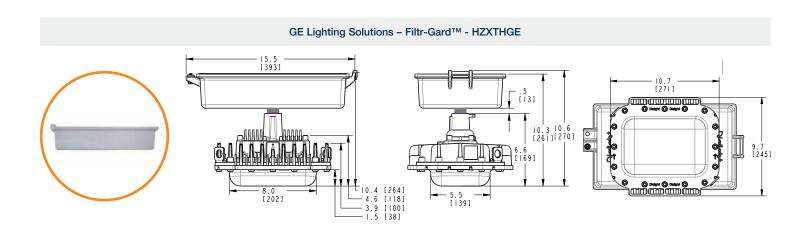


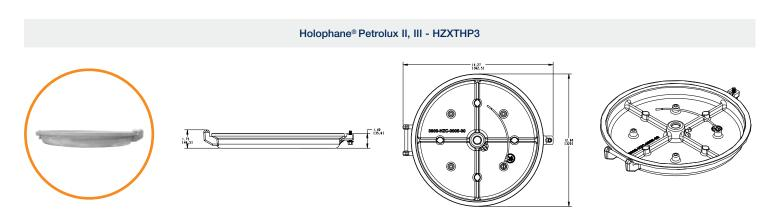
Dimensions in inches [mm]



Dimensional Drawings - Retrofit Kits





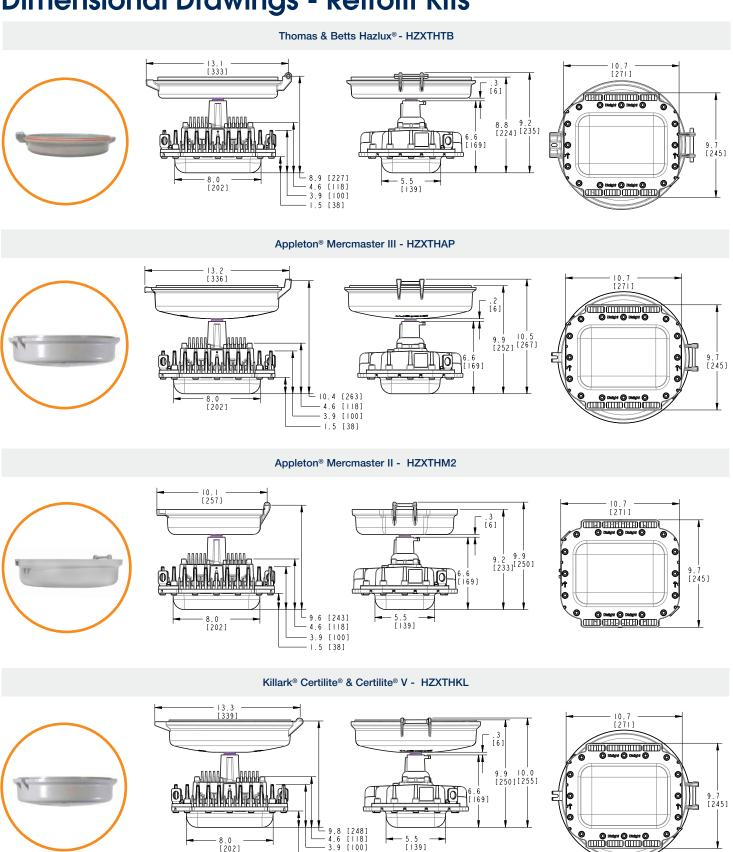


Dimensions in inches [mm]

DISCLAIMER. All product information provided is, to the best of Dialight's knowledge, accurate as of the date of publication. When ordering, refer to www.dialight.com for current versions of: (a) relevant product documentation (including the relevant product data sheets); (b) Dialight terms and conditions of sale; and, (c) the relevant product warranty. To the extent that any contract is deemed formed between Dialight and the purchaser of Dialight products and/or an end-user, versions of documents available at www.dialight.com, as at the date of sale shall be the versions incorporated therein. In the event of any discrepancy between this document or information provided at www.dialight.com, the latter shall prevail.



Dimensional Drawings - Retrofit Kits



DISCLAIMER. All product information provided is, to the best of Dialight's knowledge, accurate as of the date of publication. When ordering, refer to www.dialight.com for current versions of: (a) relevant product documentation (including the relevant product data sheets); (b) Dialight and not of publications of sale; and, (c) the relevant product warranty. To the extent that any contract is deemed formed between Dialight and the purchaser of Dialight products and/or an end-user, versions of documents available at www.dialight.com, as at the date of sale shall be the versions incorporated therein. In the event of any discrepancy between this document or information provided at www.dialight.com, the latter shall prevail.

8.0 [202]

North American HQ

1501 Route 34 South Farmingdale, NJ 07727

Tel: 732-919-3119 Fax: 732-751-5778 info@dialight.com

EMEA Technical Centre

Eiby Industrivei 91 B 2600 Glostrup

Tel: +45 8877 4545 (Denmark) Tel: +44 1638 666541 (UK)

Tel: +49 89 12089 5713 (Germany) Tel: +33 3 23 22 62 58 (France) sales-europe@dialight.com

Middle East

205, Clover Bay Tower, Al Abraj Street, Business Bay P.O. Box 123997 Dubai, U.A.E.

Tel: +971 (4) 818 31 56

Australia

108 Howe Street Osborne Park, WA 6017 Tel: +61 (0) 8 9244 7600 Fax: +61 (0) 8 9244 7601 info@dialight.com.au

Southeast Asia

33 Ubi Avenue 3 #07-72 Vertex (Tower A) Singapore 408868 Tel: +65 6578 7157 Fax: +65 6578 7150 enquiry@dialight.com.sg

Brazil

Alameda Mercurio, 225 – American Park Empresarial NR Indaiatuba - SP - 13347 - 662 Tel: +55 (19) 3113-4300

Fax: +55 (19) 3113-4300

brasil@dialight.com

WARNING / DISCLAIMERS:

Installation & secondary retention. The use of this product without proper installation (including secondary retention / netting) and periodic inspections, could cause severe injury or death. Dialight recommends that all installations should use secondary retention / netting (appropriate to the installation environment) as applicable. Dialight products are intended for ultimate purchase, installation and operation by knowledgeable persons trained in the functional assessment, installation, use and maintenance of such products and all customers (including but not limited to end customers) are responsible for assessing the suitability of Dialight products for any given installation requirement. It is the exclusive responsibility of the contractor, installer and/or end-user to: (a) determine the suitability of the product for its intended application; and, (b) ensure that the product is safely installed (with secondary retention / netting as appropriate) and in compliance with all applicable laws and regulations. Product specifications & warranties. All product information herein is subject to change without notice. The products / software detailed herein are subject to applicable warranties and terms and conditions of user/purchase. Unless agreed otherwise in writing by an authorized representative of Dialight, Dialight does not represent that its products are fit for any particular purpose and accepts no liability for the installation and/or unauthorised use of its products. When ordering, refer to www.dialight.com for current versions of: (a) relevant product documentation (including relevant product data sheets); (b) Dialight terms and conditions of sale; and, (c) the relevant product warranties. To the extent that any contract is deemed formed betweene Dialight and the purchase of Dialight products and/or an end-user, versions of documents available at www.dialight.com, as at the date of sale shall be the ver